Market Data Insight for Actionable Strategy

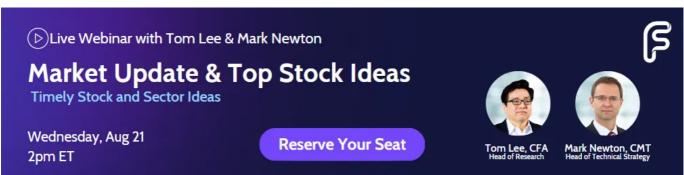
First Word

August 20, 2024

August Market Update & Top Stock Ideas + Super SMID Granny



Tom Lee, CFA AC HEAD OF RESEARCH



Week of 8/18-8/23: Thomas Lee, CFA Head of Research	First Word Report	Macro Minute Video
Sunday		PM PM
Monday		PM P
Tuesday	PM	SKIP (Webinar)
Wednesday	_	
Thursday		PM
Friday		



					Inclusion da	ata		Performand	ce
	fundstrat	Ticker (s)	Current price	Mkt Cap (\$ mils)*	Date added	Inclusion price	# Days	Absolute	Rel vs
Tac	ctical Overweights			· ·					
1	Long Industrials on bottoming PMIs	XLI	127.4	19,163	5/1/23	100.5	477	27%	-8%
	Rationale: Historically, bottoming of ISM and when it is below 47 and bottoms, leads to outperformance of Industrials								
202	4 Overweights								
1	Small-caps	IWM	212.7	67,561	12/7/23	185.4	257	15%	
1	Financials	XLF	43.9	43,501	12/7/23	35.9	257	22%	0%
1	Financials - Regional Banks	XLF KRE	43.9 54.5	43,501 3,290	12/7/23 12/7/23	35.9 48.5	257 257	22% 12%	0% -10%
1	Financials - Regional Banks Industrials	XLF KRE XLI	43.9 54.5 127.4	43,501 3,290 19,163	12/7/23 12/7/23 12/7/23	35.9 48.5 108.6	257 257 257	22% 12% 17%	0% -10% -5%
1	Financials - Regional Banks Industrials Technology/FAANG	XLF KRE XLI XLK	43.9 54.5 127.4 224.3	43,501 3,290	12/7/23 12/7/23 12/7/23 12/7/23	35.9 48.5 108.6 185.1	257 257 257 257	22% 12% 17% 21%	-7% 0% -10% -5% -1%
1	Financials - Regional Banks Industrials	XLF KRE XLI	43.9 54.5 127.4	43,501 3,290 19,163	12/7/23 12/7/23 12/7/23	35.9 48.5 108.6	257 257 257	22% 12% 17%	0% -10% -5%
1 2 3	Financials - Regional Banks Industrials Technology/FAANG	XLF KRE XLI XLK	43.9 54.5 127.4 224.3	43,501 3,290 19,163	12/7/23 12/7/23 12/7/23 12/7/23	35.9 48.5 108.6 185.1	257 257 257 257	22% 12% 17% 21%	0% -10% -5% -1%
1 2 3	Financials - Regional Banks Industrials Technology/FAANG - FAANG stocks	XLF KRE XLI XLK	43.9 54.5 127.4 224.3	43,501 3,290 19,163	12/7/23 12/7/23 12/7/23 12/7/23	35.9 48.5 108.6 185.1	257 257 257 257	22% 12% 17% 21%	0% -10% -5% -1%

- Introducing new list of 5 Top Stock Ideas
- Updating 5 Super and 5 Sleeper SMID Grannies
- Chartbook linked below

To download the slide deck for our Market Update Webinar, please click **HERE**.

Investment Ideas: Top 5 Stock Picks

As we are rebranding our monthly webinar, we are introducing a new section of 5 top stock ideas:

- The new top stock ideas follow the similar methodologies we use to identify super SMID granny ideas
- Essentially, we aim to identify the most timely stock ideas by cross referencing the trend analyses, quantamental works and technical studies.





- In more detail, the framework is composed of a criteria of 4 factors to narrow down to tactical buys:
 - fundamentals using DQM model managed by "tireless Ken"
 - momentum rating based weighted average performances of recent period
 - technical strength measured by Price >20 DMA, 20 DMA vs 200 DMA and combos
 - Mark Newton's judgement on technical outlook
- Our 5 Stock Ideas for August 2024:
 - NVIDIA Corp (\$NVDA)
 - Axon Enterprise Inc (\$AXON)
 - TransDigm Group Inc (\$TDG)
 - Intuitive Surgical Inc (\$ISRG)
 - Kimco Realty Corp (\$KIM)

SUPER SMID GRANNIES: 5 Super and 5 Sleeper

Last December, we upgraded Small-caps to be the #1 recommendation in our 2024 year-ahead outlook. We also created the SMID granny shot portfolio strategy as many of our clients asked us for our Top SMID stock picks.

- We believe the SMID Grannies could benefit from the multiple themes and secular tailwinds
- The SMID Grannies shots were selected from a universe consisting of 2,492 small and mid-cap stocks.
- From the SMID granny shots portfolio, we employed the same framework mentioned above to identify the 5 most timely ideas and 5 least timely ideas within the SMID granny shots portfolio.





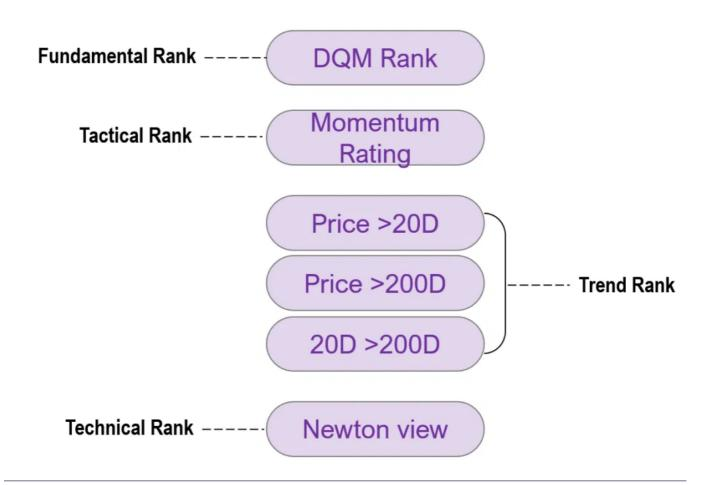
- We have 5 tactical buys aka "Super SMID Grannies"
 - Applovin Corp (\$APP) <- carry over
 - The Bancorp Inc (\$TBBK) <- carry over
 - ePlus Inc (\$PLUS)
 - Palantir Technologies Inc (\$PLTR)
 - Mueller Industries Inc (\$MLI)
- The bottom 5 "Sleeper SMID Grannies" are:
 - Blueprint Medicines Corp (\$BPMC) <- carry over
 - Ultra Clean Holdings Inc (\$UCTT)
 - Amkor Technology Inc (\$AMKR)
 - Blue Bird Corp (\$BLBD)
 - Veeco Instruments Inc (\$VECO)

Please see Mark's technical note tonight for commentary on the Top 5 Stock Ideas and 5 Super SMID Grannies.





Creating tactical and ranking tool for stocks ideas



Source: Fundstrat





August 2024: 5 Top Stock Ideas

- NVIDIA Corp (\$NVDA)
- Axon Enterprise Inc (\$AXON)
- TransDigm Group Inc (\$TDG)
- Intuitive Surgical Inc (\$ISRG)
- Kimco Realty Corp (\$KIM)





REVIEW: Prior Top 5 and Bottom 5 SMID Granny Shots

Super SMID Grannies

		% chg (7)	(16 - 8/20)
Company	Ticker	Abs	Rel (vs R2500)
Topbuild Corp	BLD 💧	-19.0%	-15.4%
Agilysys Inc	AGYS	-0.1%	3.5%
Formfactor Inc	FORM	-20.7%	-17.0%
Applovin Corp-Class A	APP	0.1%	3.7%
Bancorp Inc/The	TBBK	0.0%	3.7%
C	Return (7/16 - 8/20)	-7.9%	-4.3%

	* (10.	% chg (7	7/16 - 8/20)
	Company	Ticker	Abs	Rel (vs R2500)
	Cargurus Inc	CARG	5.5%	9.2%
	Cheniere Energy Inc	LNG	2.5%	6.1%
4	Blueprint Medicines Corp	BPMC	-22.7%	-19.0%
ĺ	Dianthus Therapeutics Inc	DNTH	1.7%	5.3%
1	Metrocity Bankshares Inc	MCBS	-3.4%	0.2%
>		Return (7/16 - 8/20)	-3.3%	0.4%



Source: Fundstrat, Factset





Aug 2024: Top 5 and Bottom 5 SMID Granny Shots



Blue Bird Corp (\$BLBD) NEW
Amkor Technology Inc (\$AMKR) NEW
Blueprint Medicines Corp (\$BPMC) Carry-over
Ultra Clean Holdings Inc (\$UCTT) NEW
Veeco Instruments Inc (\$VECO) NEW

Sleeper SMID Grannies

42 SMID Granny Shot Ideas: We performed our quarterly rebalance on 7/16. Full stock list here -> Click here

PS: if you are enjoying our service and its evidence-based approach, please leave us a positive 5-star review on Google reviews -> Click here.

Key incoming data August 2024:

- 8/18:30 AM ET: 2Q P Nonfarm Productivity Tame
- 8/18:30 AM ET: 2Q P Unit Labor Costs Tame





- 8/19:45 AM ET: Jul F S&P Global Manufacturing PMI Tame
- 8/1 10:00 AM ET: Jul ISM Manufacturing PMI Tame
- 8/2 8:30 AM ET: Jul Jobs Report Tame
- 8/2 10:00 AM ET: Jun F Durable Goods Orders Tame
- 8/5 9:45 AM ET: Jul F S&P Global Services PMI Tame
- 8/5 10:00 AM ET: Jul ISM Services PMI Tame
- 8/6 8:30 AM ET: Jun Trade Balance Tame
- 8/7 9:00 AM ET: Jul F Manheim Used vehicle Index Mixed
- 8/12 11:00 AM ET: Jul NY Fed 1yr Inf Exp Tame
- 8/13 6:00 AM ET: Jul Small Business Optimism Survey Tame
- 8/13 8:30 AM ET: Jul PPI **Tame**
- 8/14 8:30 AM ET: Jul CPl Tame
- 8/15 8:30 AM ET: Jul Retail Sales Data Tame
- 8/15 8:30 AM ET: Aug Empire Manufacturing Survey Tame
- 8/15 8:30 AM ET: Aug Philly Fed Business Outlook Tame
- 8/15 10:00 AM ET: Aug NAHB Housing Market Index Tame
- 8/15 4:00 PM ET: Jun Net TIC Flows Tame
- 8/16 10:00 AM ET: Aug P U. Mich. Sentiment and Inflation Expectation Tame
- 8/19 9:00 AM ET: Aug M Manheim Used vehicle index Tame
- 8/21 2:00 PM ET: Jul FOMC Meeting Minutes
- 8/22 8:30 AM ET: Jul Chicago Fed Nat Activity Index
- 8/22 9:45 AM ET: Aug P S&P Global Manufacturing PMI
- 8/22 9:45 AM ET: Aug P S&P Global Services PMI
- 8/22 10:00 AM ET: Jul Existing Home Sales
- 8/23 10:00 AM ET: Jul New Home Sales





- 8/26 10:00 AM ET: Jul P Durable Goods Orders
- 8/26 10:30 AM ET: Aug Dallas Fed Manuf. Activity Survey
- 8/27 9:00 AM ET: Jun S&P CoreLogic CS home price
- 8/27 10:00 AM ET: Aug Conference Board Consumer Confidence
- 8/29 8:30 AM ET: 2Q S 2024 GDP
- 8/30 8:30 AM ET: Jul PCE Deflator
- 8/30 10:00 AM ET: Aug F U. Mich. Sentiment and Inflation Expectation

Economic Data Performance Tracker 2024:



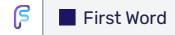


	2024											
Data item	Jan	Feb	Mar	Apr	May	Jun	Jul	Aug	Sep	Oct	Nov	De
S&P Global Manufacturing PMI	Tame	Tame	Tame	Tame	Tame	Tame	Tame					
ISM Manufacturing PMI	Mixed	Tame	Mixed	Tame	Tame	Tame	Tame					
JOLTS Job Openings	Tame	Tame	Tame	Tame	Tame							
Durable Goods Orders			Tame	Tame	Tame	Tame						
S&P Global Services PMI	Tame	Tame	Tame	Tame	Tame	Tame	Tame					
ISM Services PMI	Tame	Tame	Tame	Tame	Tame	Tame	Tame					
Trade Balance			Tame	Tame	Tame	Tame						
Non-Farm Payrolls	Hot	Mixed	Hot	Tame	Hot	Tame	Tame					
Manheim Used Vehicle Index	Mixed	Tame	Tame	Tame	Tame	Tame	Mixed	Tame				
NYFed 1yr Inf Exp	Tame		Tame	Tame	Tame	Tame	Tame					
Small Business Optimism Survey				Tame	Tame	Tame	Tame					
CPI	Mixed	Mixed	Hot	Tame	Tame	Tame	Tame					
PPI	Mixed	Mixed	Tame	Mixed	Tame	Mixed	Tame					
FOMC Rate Decision	Dovish		Dovish		Dovish	Dovish	Dovish					
FOMC Meeting Minutes	Dovish		Dovish		Dovish	Dovish						
Fed Releases Beige Book			Tame	Tame	Tame		Tame					
U. Mich.1-yr inflation Expectation	Tame	Tame	Tame	Tame	Tame	Tame	Tame	Tame				
Empire Manufacturing Survey	Tame	Tame	Tame	Tame	Tame	Tame	Tame	Tame				
Retail Sales Data	Tame	Tame	Mixed	Tame	Tame	Tame	Tame					
Net TIC Flows			Tame	Tame	Tame	Tame						
NAHB Housing Market Index	Mixed	Tame	Tame	Tame	Tame	Tame	Tame	Tame				
Philly Fed Business Outlook	Tame	Tame	Tame	Tame	Tame	Tame	Tame	Tame				
Existing Home Sales				Tame	Tame	Tame						
Dallas Fed Manuf. Activity Survey	Tame	Tame	Tame	Tame	Tame	Tame	Tame					
Chicago Fed Nat Activity Index			Tame	Tame	Tame	Tame						
S&P CoreLogic CS home price	Tame	Tame	Tame	Tame	Tame							
Conference Board Consumer Confidence	Tame	Tame	Tame	Tame	Tame	Tame	Tame					
Existing Home Sales				Tame	Tame	Tame						
New Home Sales				Tame	Tame	Tame						
PCE Deflator	Tame	Tame	Tame	Tame	Tame	Tame						
	2024											
Data item	1Q	2Q	3Q	4Q	-							
Treasury QRA Announcement		Tame			-							
Non-Farm Productivity	Tame	Tame			-							
Unit Labor Costs	Tame	Tame			-							
GDP	Tame	Tame			-							
Employment Cost Index	Mixed	Tame			-							

Source: Fundstrat, Bloomberg

Economic Data Performance Tracker 2023:





Data item	Jan	Feb	Mar	Apr	May	Jun	Jul	Aug	Sep	Oct	Nov	Dec
S&P Global Manufacturing PMI								Mixed		Tame	Tame	Mixed
ISM Manufacturing PMI					Tame	Tame	Tame	Tame	Tame	Tame	Tame	Tame
JOLTS Job Openings					Tame	Tame	Tame	Hot	Mixed	Tame	Tame	Mixed
Durable Goods Orders												
S&P Global Services PMI											Tame	Tame
ISM Services PMI				Tame	Tame	Tame	Tame	Mixed	Tame	Mixed	Tame	Tame
Trade Balance												
Non-Farm Payrolls				Tame	Tame	Mixed	Tame	Tame	Mixed	Tame	Tame	Mixed
Manheim Used Vehicle Index				Tame	Tame	Tame	Tame	Tame	Tame	Tame	Tame	Tame
NYFed 1yr Inf Exp							Tame	Tame	Mixed	Tame	Tame	Tame
Small Business Optimism Survey												
CPI				Tame	Tame	Tame	Tame	Mixed	Mixed	Tame	Tame	Tame
PPI				Tame	Tame	Tame	Tame	Tame	Mixed	Tame	Tame	Tame
FOMC Rate Decision				Dovish	Dovish		Dovish		Hawkish		Dovish	Dovis
FOMC Meeting Minutes					Dovish			Mixed	Dovish		Dovish	Dovis
Fed Releases Beige Book									Tame	Tame	Tame	
U. Mich.1-yr inflation Expectation				Tame	Tame	Tame	Tame	Mixed	Tame	Tame	Tame	Tame
Empire Manufacturing Survey								Mixed	Tame	Tame	Tame	Tame
Retail Sales Data									Hot	Tame	Tame	Tame
Net TIC Flows												
NAHB Housing Market Index							Tame	Tame	Tame	Tame	Tame	Tame
Philly Fed Business Outlook								Tame	Mixed	Tame	Tame	Mixe
Existing Home Sales									Tame			
Dallas Fed Manuf. Activity Survey										Tame	Tame	Tame
Chicago Fed Nat Activity Index												
S&P CoreLogic CS home price				Tame	Tame	Tame		Mixed	Tame	Tame	Tame	Tame
Conference Board Consumer Confidence						Tame	Tame	Tame		Tame	Tame	Tame
Existing Home Sales									Tame			
New Home Sales												
PCE Deflator				Tame	Tame	Tame	Tame		Tame	Tame	Tame	Tame

	2023			
Data item	1Q	2Q	3Q	4Q
Treasury QRA Announcement				Tame
Non-Farm Productivity			Tame	Tame
Unit Labor Costs				
GDP			Mixed	Tame
Employment Cost Index		Tame	Mixed	

Source: Fundstrat, Bloomberg





Disclosures

This research is for the clients of FS Insight only. FSI Subscription entitles the subscriber to 1 user, research cannot be shared or redistributed. For additional information, please contact your sales representative or FS Insight at fsinsight.com.

Analyst Certification (Reg AC)

Tom Lee, CFA, the research analyst denoted by an "AC" on the cover of this report, hereby certifies that all of the views expressed in this report accurately reflect his personal views, which have not been influenced by considerations of the firm's business or client relationships. Neither I, nor a member of my household is an officer, director, or advisory board member of the issuer(s) or has another significant affiliation with the issuer(s) that is/are the subject of this research report. There is a possibility that we will from time to time have long or short positions in, and buy or sell, the securities or derivatives, if any, referred to in this research.

Conflicts of Interest

This research contains the views, opinions and recommendations of FS Insight. At the time of publication of this report, FS Insight does not know of, or have reason to know of any material conflicts of interest.

General Disclosures

FS Insight is an independent research company and is not a registered investment advisor and is not acting as a broker dealer under any federal or state securities laws.

FS Insight is a member of IRC Securities' Research Prime Services Platform. IRC Securities is a FINRA registered broker-dealer that is focused on supporting the independent research industry. Certain personnel of FS Insight (i.e. Research Analysts) are registered representatives of IRC Securities, a FINRA member firm registered as a broker-dealer with the Securities and Exchange Commission and certain state securities regulators. As registered representatives and independent contractors of IRC Securities, such personnel may receive commissions paid to or shared with IRC Securities for transactions placed by FS Insight clients directly with IRC Securities or with securities firms that may share commissions with IRC Securities in accordance with applicable SEC and FINRA requirements. IRC Securities does not distribute the research of FS Insight, which is available to select institutional clients that have engaged FS Insight.

As registered representatives of IRC Securities our analysts must follow IRC Securities' Written Supervisory Procedures. Notable compliance policies include (1) prohibition of insider trading or the facilitation thereof, (2) maintaining client confidentiality, (3) archival of electronic communications, and (4) appropriate use of electronic communications, amongst other compliance related policies.

FS Insight does not have the same conflicts that traditional sell-side research organizations have because FS Insight (1) does not conduct any investment banking activities, and (2) does not manage any





investment funds.

This communication is issued by FS Insight and/or affiliates of FS Insight. This is not a personal recommendation, nor an offer to buy or sell nor a solicitation to buy or sell any securities, investment products or other financial instruments or services. This material is distributed for general informational and educational purposes only and is not intended to constitute legal, tax, accounting or investment advice. The statements in this document shall not be considered as an objective or independent explanation of the matters. Please note that this document (a) has not been prepared in accordance with legal requirements designed to promote the independence of investment research, and (b) is not subject to any prohibition on dealing ahead of the dissemination or publication of investment research. Intended for recipient only and not for further distribution without the consent of FS Insight.

This research is for the clients of FS Insight only. Additional information is available upon request. Information has been obtained from sources believed to be reliable, but FS Insight does not warrant its completeness or accuracy except with respect to any disclosures relative to FS Insight and the analyst's involvement (if any) with any of the subject companies of the research. All pricing is as of the market close for the securities discussed, unless otherwise stated. Opinions and estimates constitute our judgment as of the date of this material and are subject to change without notice. Past performance is not indicative of future results. This material is not intended as an offer or solicitation for the purchase or sale of any financial instrument. The opinions and recommendations herein do not take into account individual client circumstances, risk tolerance, objectives, or needs and are not intended as recommendations of particular securities, financial instruments or strategies. The recipient of this report must make its own independent decision regarding any securities or financial instruments mentioned herein. Except in circumstances where FS Insight expressly agrees otherwise in writing, FS Insight is not acting as a municipal advisor and the opinions or views contained herein are not intended to be, and do not constitute, advice, including within the meaning of Section 15B of the Securities Exchange Act of 1934. All research reports are disseminated and available to all clients simultaneously through electronic publication to our internal client website, fsinsight.com. Not all research content is redistributed to our clients or made available to third-party aggregators or the media. Please contact your sales representative if you would like to receive any of our research publications.

Copyright © 2024 FS Insight LLC. All rights reserved. No part of this material may be reprinted, sold or redistributed without the prior written consent of FS Insight LLC.

